Department of Conservation Reducing the impacts of commercial fishing on protected species.

PREPARED FOR:

Conservation Services Programme

PREPARED BY:

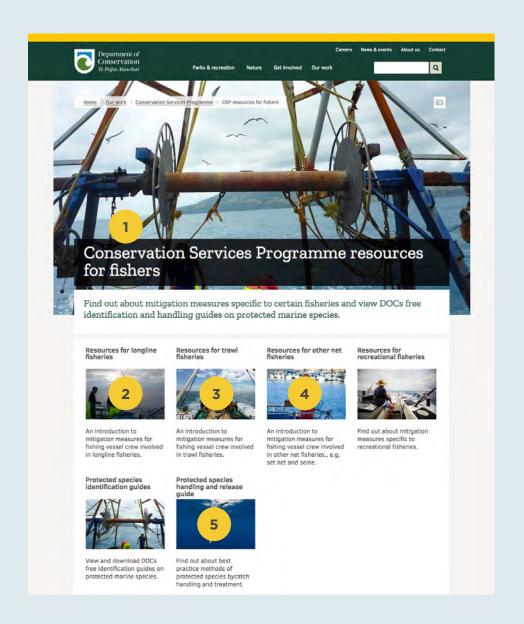
Port Group Limited t. 04 974 6160 www.portgroup.co.nz

Kia ora

Today we will be sharing with you the analytics of the Conservation Services Programme, specifically the resources for fishers page and associated assets. These being six mitigation videos and the Handling Guide in English and translated into five languages including; Indonesian, Japanese, Korean, Russian and Ukrainian.

The objective for these is to reduce the impacts of commercial fishing on protected species. This relies on individual fishers actively applying best practice mitigation methods to their fishing activity. Applying and developing mitigation methods in specific circumstances requires an understanding of the protected species that could be impacted (identification guides for seabirds and sharks).

Findings from project MIT2016-01 identified the need for producing pictorial guides on protected species handling and short videos demonstrating deployment of key mitigating gear supported with additional, existing identification tools. Delivery of this project will complement and support the Protected Species Liaison Project to provide information on species of concern which will assist in development and refinement of effective mitigation strategies.



Mitigation measures, Six animated videos

Our challenge was to communicate key principles of bycatch mitigation measures specific to certain fisheries, this for a broad range of audience groups on commercial fishing vessels, throughout New Zealand waters.

To keep the audience focus on the key principles we developed a communication style that focused attention on the key messages. We felt the best way to achieve this was to avoid filming people on vessels that may not be appropriate to the specific fishery or fisher and instead use illustration, animation and a scripted voice over.

This approach ensured the information was delivered simply and clearly, allowing specific points or issues to be easily highlighted. Mitigation videos were made to reflect multiple fishery types (longline, trawl and other net fishing) as many of the mitigation measures are used across different fisheries. Specific detail was not included in the videos due to the changing nature of legislation in this space.

To create clarity all the videos (and Handling Guide) have been developed within a visual style that reflects the Department of Conservation's brand identity. Clear identification at the beginning and end of the videos helps the audience navigate to relevant information and link through to areas where they



can access further information and contacts. Prompts to be knowledgeable of the legal requirements specific to fishery type were put at the introduction of every video to stress the importance of this.

These videos range from one to three minutes and are available within the fishers resources area on the DOC <u>website</u>. Social media was utilised to communicate the availability of the resources to fishers and the wider public. These will also be shown to crew via vessel visits conducted by the Protected Species Liaison officers.

Handling and Release Guide

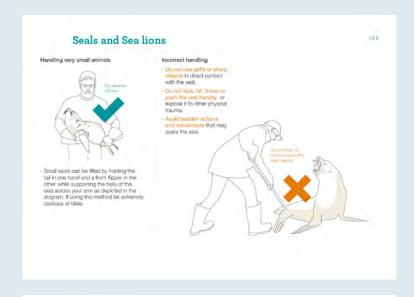
As with our challenge for the videos, this guide was to communicate best practice techniques to a broad range of audience groups on commercial fishing vessels, throughout New Zealand waters.

We followed through with the illustration style from the videos to clearly and simply communicate the protected species handling concepts. Colour, icons and typographic hierarchy is used as a system for aiding the navigation of the guides content, highlighting key messages and creating an order of information importance. The key messages being; the main protected species within NZ waters that fishers may encounter, the six handling principles, crew safety and the best practice methods.

To create brand clarity the Guide (and videos) have been developed within a visual style that reflects the Department of Conservation's brand identity. Clear identification helps the audience trust the relevance and authenticity of the information and will understand it's part of a wider programme.

This guide was designed to be sit alongside the existing CSP species identification guides in terms of format and materials – ensuring durability out in the field.

The guide is available in PDF form <u>online</u> in English and five other languages. It has also been printed and distributed to fishing vessels via the Protected Species Liaison Officers.





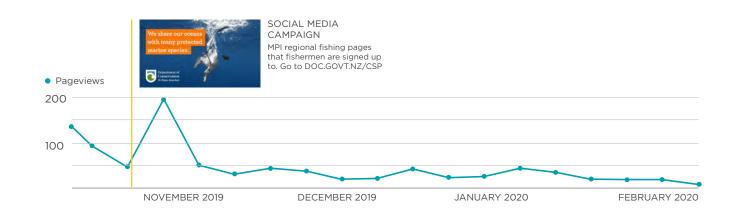
Recommendation for Next Steps

1. The need to stage multiple campaigns to increase viewership:

- with each social media campaign a fresh message with supporting visuals is created to get attention, create awareness and evoke action.
- create or add information to an e-newsletter which keeps industry connected and engaged with protected species bycatch development, trends and successes.
- Advertising the resources in places relevant to the target market, e.g. industry magazines, online channels and resources, presence at industry gatherings, flyers for liaison offices to hand out or leave in high traffic places.
- short video interviews of skippers talking about their challenges and successes with setting up and reducing bycatch.

2. Getting feedback from target market.

- through a database a simple online form with a few key questions and a space for feedback
- the same could be done in person through the liaison officers, formal resources could be created for a mobile device or a flyer with prepaid post.
- for the more engaged, a quick interview by phone/skype could be arranged.
- 3. have the videos available so audience can download onto their own devices for viewing outside of network range.



Conservation **Services Programme** resources for fishers

HOME PAGE

2

Resources for longline fishers

Sink rates (101 VIEWS) Tori / streamer lines (124) Discard management (88) Light management (76) Hook shielding devices (85) **Protected Species** Handling and Release Guide.

3

Resources for trawl fishers

Bird bafflers (78 VIEWS) Tori / streamer lines (124) Discard management (88) Light management (76) **Protected Species** Handling and Release Guide.



Resources for other net fishers

Protected Species Handling and Release Guide.



Protected species handling and release guide

Protected Species Handling and Release Guide.

- Indonesian
- Japanese
- Korean
- Russian
- Ukrainian

17/14



Pageviews total / unique

Time on Page Min / sec

Entrances

232/150

4:00

66/57

2:11

5

55/47

1:34

43/37

0:23

9



102

0:44

3


▶ YouTube Channel: Department of Conservation



Sink rate - 101 VIEWS



Bird bafflers - 78 VIEWS



Tori lines - 129 VIEWS



Hook shielding devices - 86 VIEWS



Discard management - 89 VIEWS



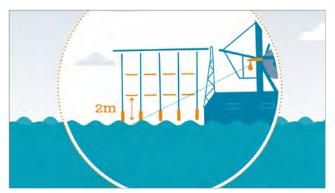
Light management - 76 VIEWS

Bird Bafflers



















Discard Management




















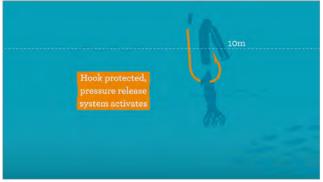
Discard Management

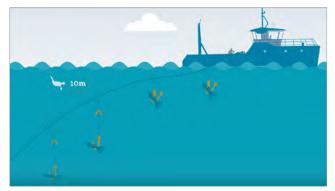



















Light Management

















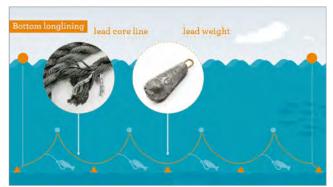


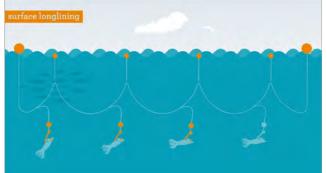
Sink Rate






















Streamer / Tori Lines










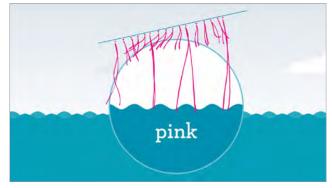













Streamer / Tori Lines





Protected Species Handling Guide








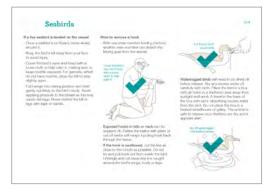
Cover



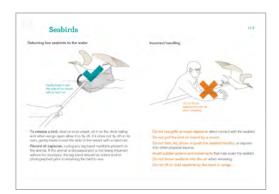
pg I



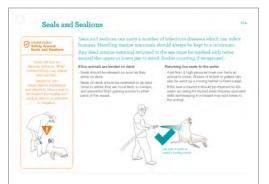
pg II



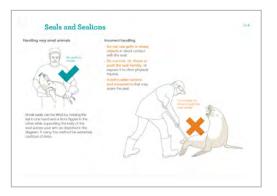
pg III



pg 1



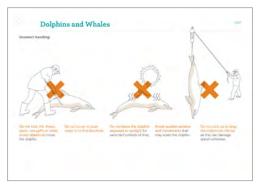
pg 2




pg 3 pg 4 pg 5

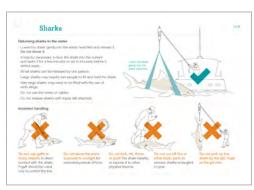
Protected Species Handling Guide




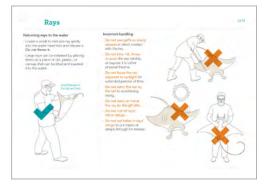





pg 6 pg 7 pg 8

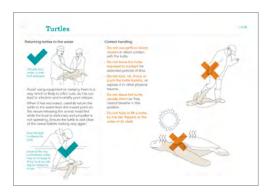


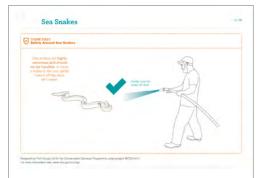




pg 9 pg 10 pg 11







pg 12 pg 13 pg 14